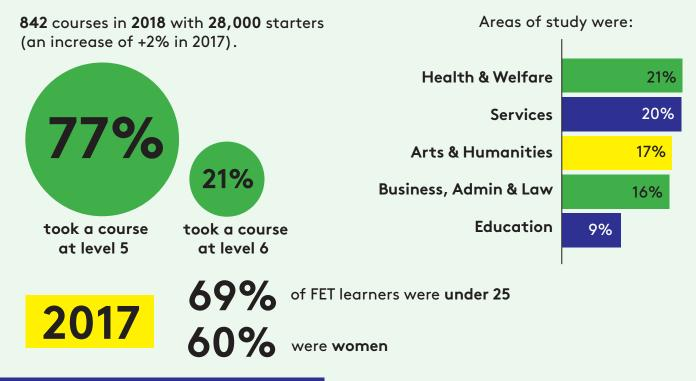
# FET Learner Outcomes: Post-Leaving Certificate (PLC)

One of the three strategic priorities in the **FET Strategy 2020 – 2024** is '**Pathways**'. The goal is for FET to offer clear pathways into FET, within FET, and from FET, enabling smart choices at all stages of people's lives and careers.

### **FET Graduate Outcomes**



#### Sector Share of FET Graduates



**29%** of graduates work in wholesale and retail



**19%** in accommodation and food service

-

**13%** in human health and social work activities (second largest employment sector)



The employment rate increased to **64%** in **2016** for the **2014/2015** PLC cohort.

Using the **educational longitudinal database (ELD)** we know that **54%** of PLC graduates (2012-2013) were in substantial employment in 2014, earning a weekly wage of €305.38, which increased to €431.50 in 2018.






**Rialtas na hÉireann** Government of Ireland





European Union Investing in Your Future European Social Fund

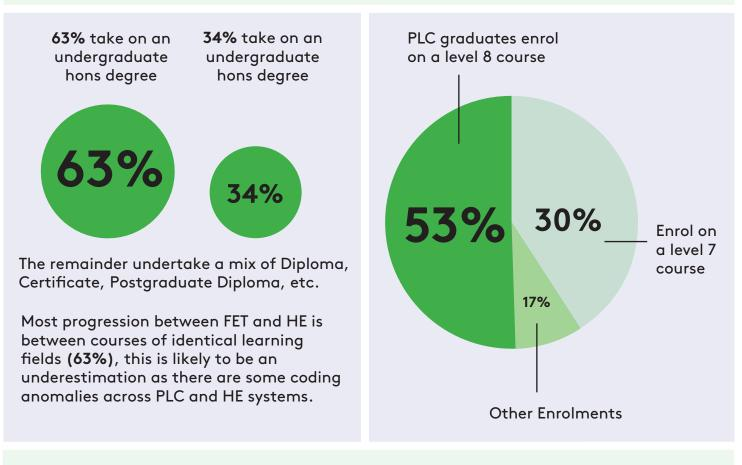
## **FET Learner Outcomes:** Post-Leaving Certificate (PLC)



#### PLC Pathways to Higher Education



27% PLC graduates were in higher education in 2014, with14% in higher education and substantial employment



Pathways in FET are not always in one direction. Between **2012-2014**, **12%** PLC learners were previously enrolled in a third level course.



of PLC graduates in HE progressed to their final year

Research shows that a foundation in FET helps students complete a HE degree.



15,256 progressed from FET to HE between 2013-2015





**Rialtas na hÉireann** Government of Ireland





European Union Investing in Your Future European Social Fund